# **Student's Activity Sheets**



## Ship's Log Basic Level



#### © 2001 by Open School BC



This work is licensed under the Creative Commons Attribution-NonCommercial 4.0 International License. To view a copy of this license, visit http://creativecommons.org/licenses/by-nc/4.0/

#### Acknowledgements

**Project Manager:** Anne Stack

Writer: Judy Hawkins

Reviewers: Andrée Cranstoun, Dawn Douthwaite, Janet Fox, Ann McErlean

Illustrator: Marta Nielsen

**Production Technicians:** Janet Bartz

#### **Print History**

New, September 2001

## Sentence Cut-outs

Please cut out the following sentences (including the individual words).

dog	can	A	run			
like	cand	y I				
very	soft	are	Cats			
dog	Му	run	fast	can		
•		T:	<b>21</b> 20	in	the	el

Put a period in this blank box.

#### Job Card #1 Activity Sheet

Using the Sentence Cut-outs, make four good sentences. Paste the complete sentences on this page. Remind your child to put a period at the end of each sentence.

## Job Card #1a Activity Sheet

Are these sentences?	
Put if the group of words is a sthe group of words is not a sentence.	entence and ••• if
I saw a bird.	in the morning
was going to the store	Milk is good for you.
They can run fast.	a red coat
Print these words in the right order to	make good sentences.
1. hat I have a red.	
2. fun skip is It to.	
3. like my book I read to.	
4. my grandpa's We to farm went.	
H.I. initials:	date:


## Let's Make Questions

Please cut out the following questions (including the individual words).

Can	у	ΌU	S	see	the	•	sł	nip	?
Wher	·e	is		the	tu	9	3		
Did	Ji	m	rc	)W	the	•	bo	oat	?
What	•	time	•	is	it		?		
Are	y	ΟU	tl	he	cap	ota	in	?	
ls	the	f	err	У	com	ing	9	?	


#### Job Card #2 Activity Sheet

Change these sentences into questions. Remember to put a question mark at the end of each question.



1.	We are going to Disneyland.
2.	Mary was here today.
3.	Jack can run up the hill.
4.	I can see a camel at the zoo.
5.	The man was jogging.

## Job Card #2a Activity Sheet




Print these sentences correctly.

1.	how old are you
2.	who is your teacher
3.	where do you live
4.	are you in the first grade
5. 	what is your favourite colour

#### Job Card #3 Activity Sheet

Help these words get onto the island of **ing**.

Print the words again; put the correct ending in colour.




Make a double lette	r in these words and add <b>ing</b> .	
ot	hop	
ut	hit	
•	ords which end in silent <b>e</b> . the <b>e</b> before you add <b>ing</b> .	
ace	hide	
are	place	
Add <b>ing</b> to these w	ords	
vant	talk	
tart	bump	
المالية		

H.I. initials:

date:

#### **Job Card #4 Activity Sheet**

Can you help these words get to the island of **ed**?



Add **ed** to these words. Be sure to make a letter double or drop an **e** if you need to. Print the word again and make sure the correct ending is in colour.

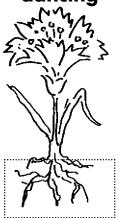
bake				
Choose one of the	words in the box	to comple	te each s	entence.
walked	played	hopp	ed	smiled
1. Nicole			baby.	
2. The kangaroo			_ away <sup>.</sup>	from the dog.
3. Jim and Jane _			with the	e cat.
4. l		o the store	with Mo	other.

#### Job Card #4a Activity Sheet

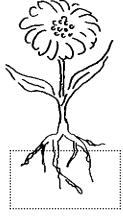
#### Help the flowers find the correct roots.

Cut out and glue the correct root word under each flower.



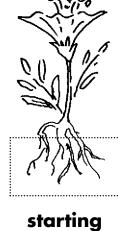


ringing




jumps

baked



talked



writes





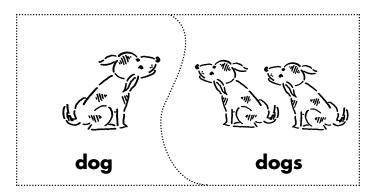
raced

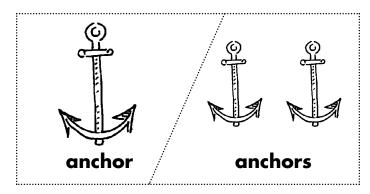


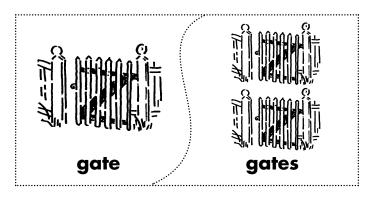
_	_
Ξ	3
=	Ξ.
Ξ	ľ

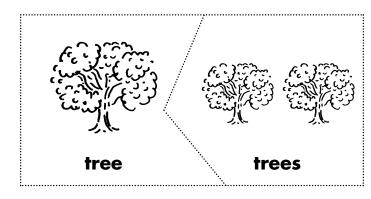
# Plural Jigsaw Puzzles

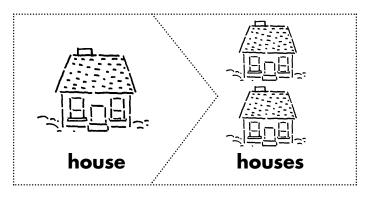
Please cut out the following puzzle pieces.




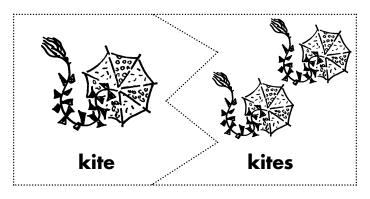


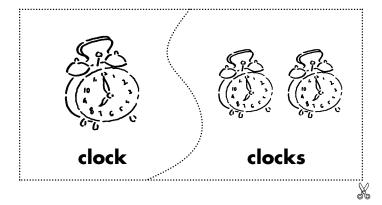












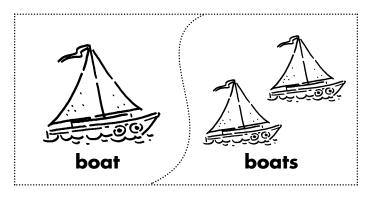


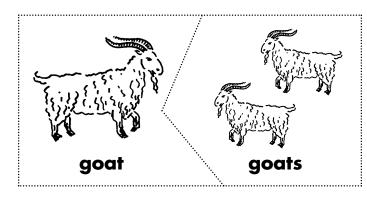
# Plural Jigsaw Puzzles

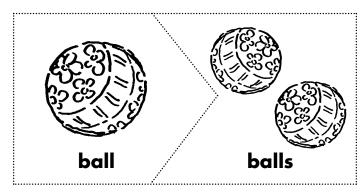
Please cut out the following puzzle pieces.







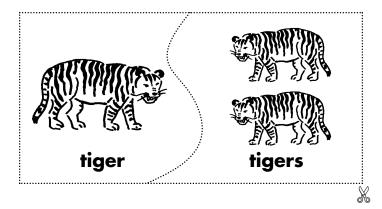















#### **Job Card #5 Activity Sheet**



#### **Matching**

Draw a line from the singular word to its plural partner.





## Job Card #5a Activity Sheet



Circle the picture that has the correct ending. Print the word on the line.

Print the word on the line.		
1. Jack and Jan play with the		blocks
2. Open this	can	cans
3. Tim has a bat and three		bat
4. I like to eat	radish	radishes
5 See the pretty	flower	flowers

## **Plural Pictures**

Please cut out the following boxes.



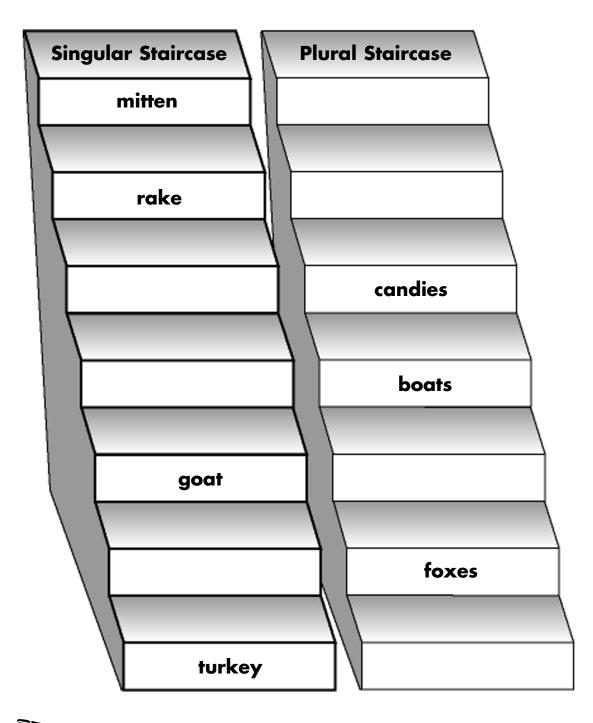
## Three Foxes Game

Finish				Start
dog		Three	)	cat
house	N. Age		5/	jump 3 spaces
miss a turn		Jame		candy
tree			\$ \$ \$ \$ \$ \$ \$ \$ \$ \$ \$ \$ \$ \$ \$ \$ \$ \$ \$	fox
jump 2 spaces	3			go back to start
penny		The state of the s		wish
duck		GOT		move to duck
go back 5 spaces	box	have an extra turn	glass	mother
S		es		ies
S		es		ies

#### **Job Card#6 Activity Sheet**

#### **Climb the Plural Staircase**

See if you can climb the staircases by filling in the missing singular or plural words. For example: The plural for **goat** is **goats**. Print it on the third stair.




#### **Contractions Cartoons**



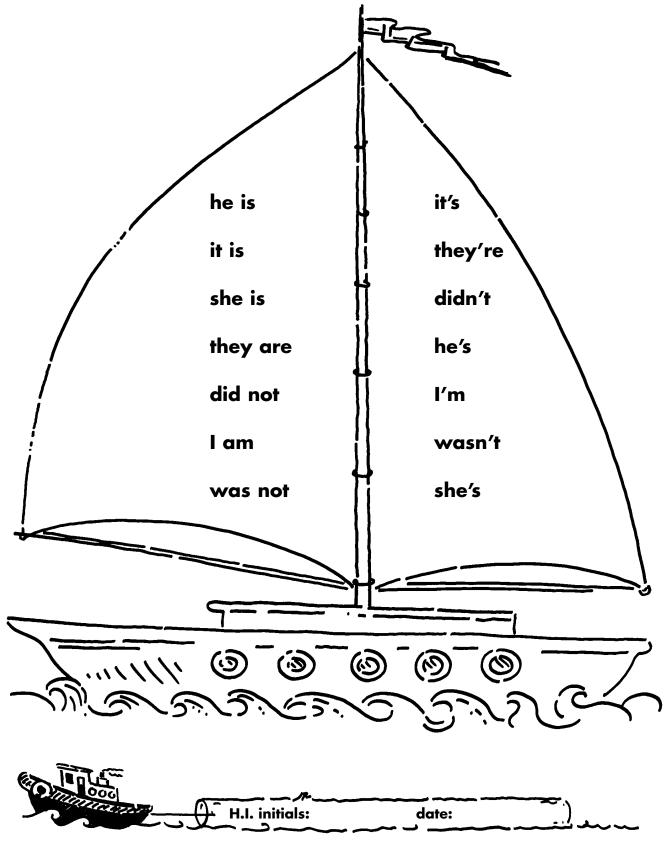
#### I Know Contractions

Look in the lighthouse to find the contractions. Put a red circle around the contractions and a blue circle around the words that are not contractions.



#### Job Card #7 Activity Sheet

Draw a line from each pair of words to the right contraction.



# Compound Words

Print each word unter its picture to find the compound word.






-----**+** ------**=** --------





-----**+** -----**=** --------





\_\_\_\_\_\_ **+** \_\_\_\_\_ **=** \_\_\_\_\_\_





-----**+** ------**=** ---------

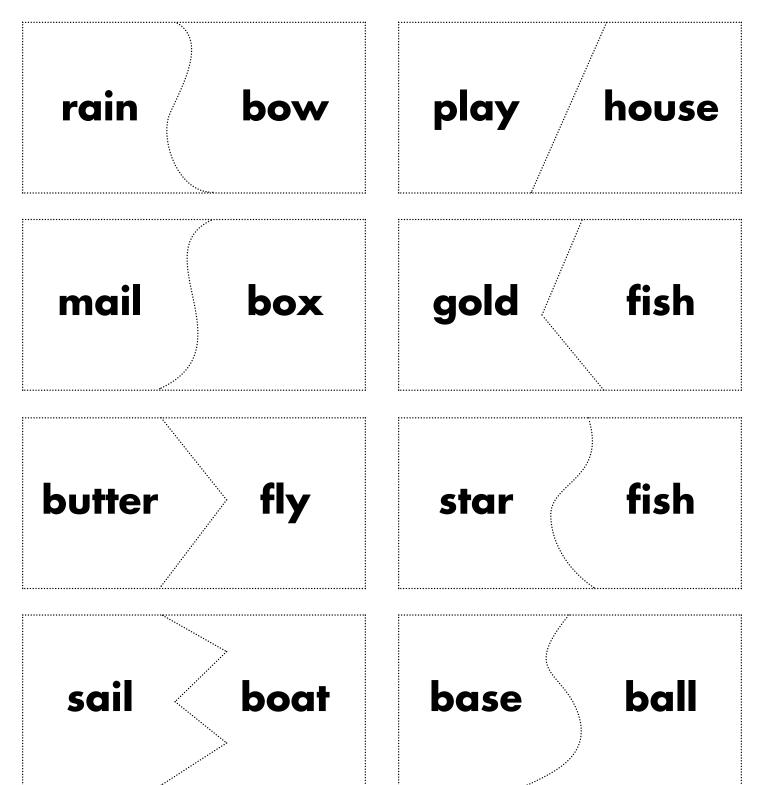




----- **+** ------ **-** ------

# Compound Words Jigsaw Puzzle Pieces

Please cut out the following puzzle pieces.



## **Job Card #8 Activity Sheet**

Match up the puzzle pieces to make compound words. Paste the compound words on this page.


#### Job Card #8a Activity Sheet

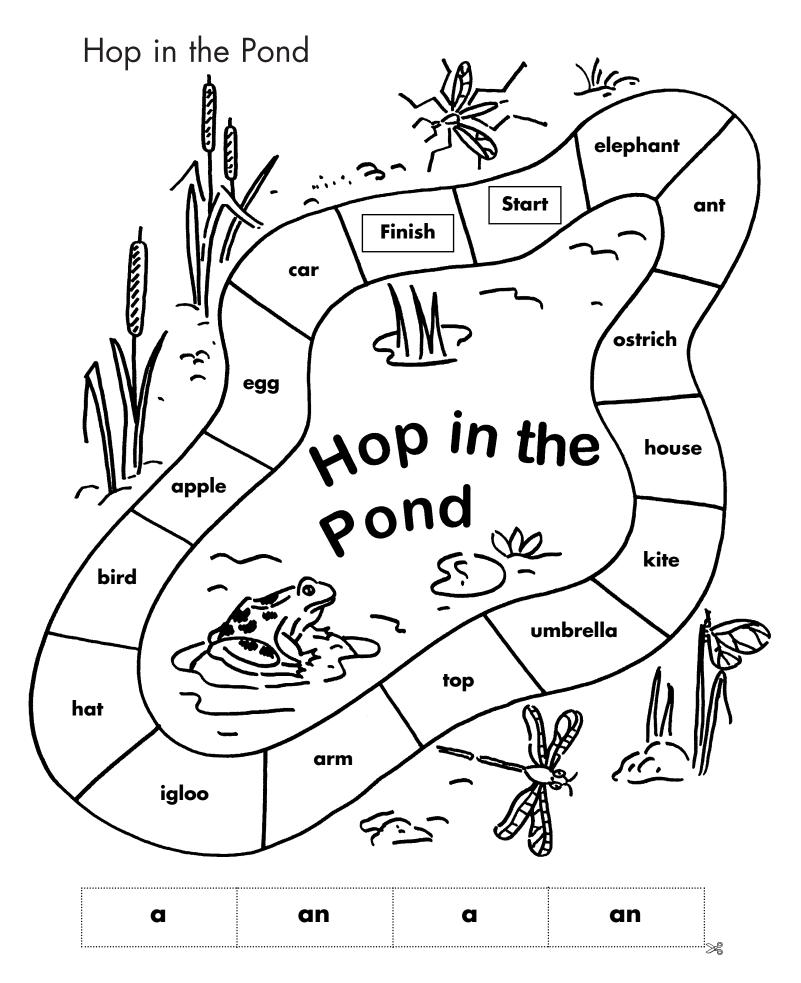
#### Can you make compound words?

Make up as many compound words as you can by putting together words from this list. You can use some words more than once.

gold	hopper	grass	grass		
fish	house	school			
bird	play	black			
berry	bed	room			
10000					
THE COL	H.I. initials:	date:			

## A or An






## **Job Card #9 Activity Sheet**

Print the words **a** or **an** before each of the words. Print the **a** in red and the **an** in blue pencil.

a d	an mi	
 apple		pig
door		igloo
egg		frog
 orange		ant
snake		owl
ice cream		fire
truck		anchor
 ostrich		engine

## Job Card #9a Activity Sheet

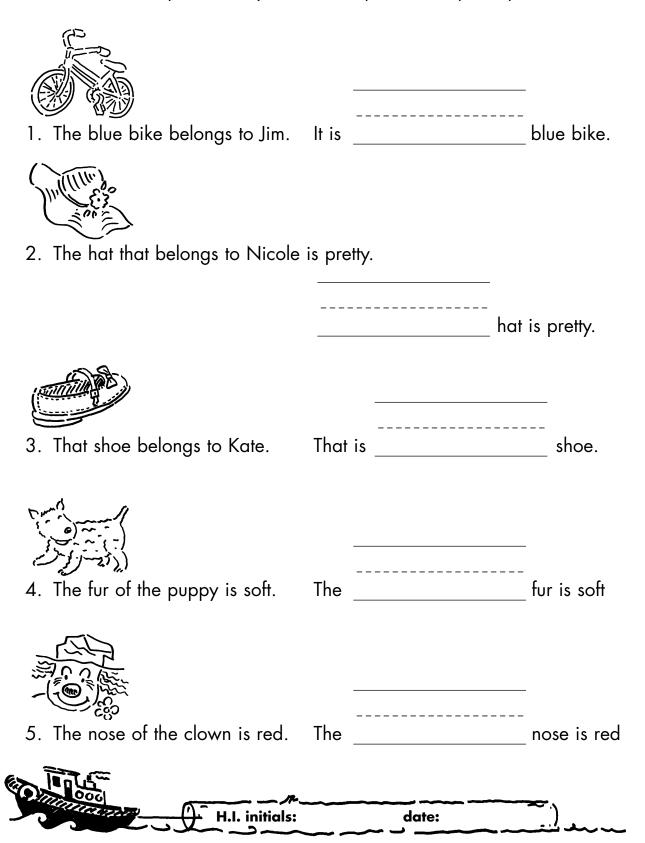
Read the story and put in the missing words. Use **a** or **an**.



We went to	- _ orchard.		
We saw m	-		tree,
Jim asked, "Is that	pear tree or		- _ orange tree?"
"No," said the man, "It	is apple	tree."	
He gave us each	 apple to eat.		

#### **Job Card #10 Activity Sheet**

Read the sentence pairs. Ask your child to complete the second sentence to show ownership. Remind your child to put in the apostrophe **s**.



#### Job Card #10a Activity Sheet

Print the correct word under each picture. If necessary read the sentences with your child.

	2000		Ф н	.l. initials:		d	late:				
	1000	:					-				
Can yo		Tom Toi		book? ms	lam	going				Bill's	house.
				<b>)</b>			_				
He is	Pete	Pete's	Petes	Dad.	Sally	·'s Sall	lys	Sally		ittens o	are red.
-											
This _		at cat's	- _ tail is	s fluffy.	l see	Mary's	s <i>N</i>	\ary	Ma	ba rys	II.
_	المالية المالية		_								
This is		Ann's		- _ jacket.	This i	s the _				dog's	bone.
				_		_	Gr.			( <u>(</u> (3))	_

## Job Card #12 Activity Sheet

If you have a photocopy of the letter and the envelope paste them here.

## Nursery Rhymes

Read and discuss these Nursery Rhymes with your child. Ask your child to put a red circle around the proper nouns, and a blue circle around the common nouns.

**Option:** Verbs and adjectives can be circled in different colours too.



Mary, Mary, quite contrary,
How does your garden grow?
With silver bells and cockleshells,
And pretty maids all in a row.



Little Boy Blue, come blow your horn.

The sheep's in the meadow, the cow's in the corn.

Where is the boy who looks after the sheep?

He's under the haystack fast asleep.



Jack Spratt could eat no fat,
His wife could eat no lean.
So between the two of them,
They licked the platter clean.




Hey diddle, the cat and the fiddle,
The cow jumped over the moon.
The little dog laughed to see such sport,
And the dish ran away with the spoon.

#### Job Card #18 Activity Sheet

Read the words in each box.

Circle the words that come first in ABC order.



parrot

mother

let

from

duck

ant

frog

the

girl

man

yellow

blue

say

animals

zebra

elephant

## Job Card #18a Activity Sheet

Read the list of animals.

Print them on the lines in the correct ABC order.

dog	mouse	chick	pig _	lion	tiger	ant	yak
1			5				
2			 6				
2			 7 _				
4			0				
Print you	ur family no	ımes in A	BC orde	on the	lines bel	ow.	
1							
^			,				
2			7 7				
4.							